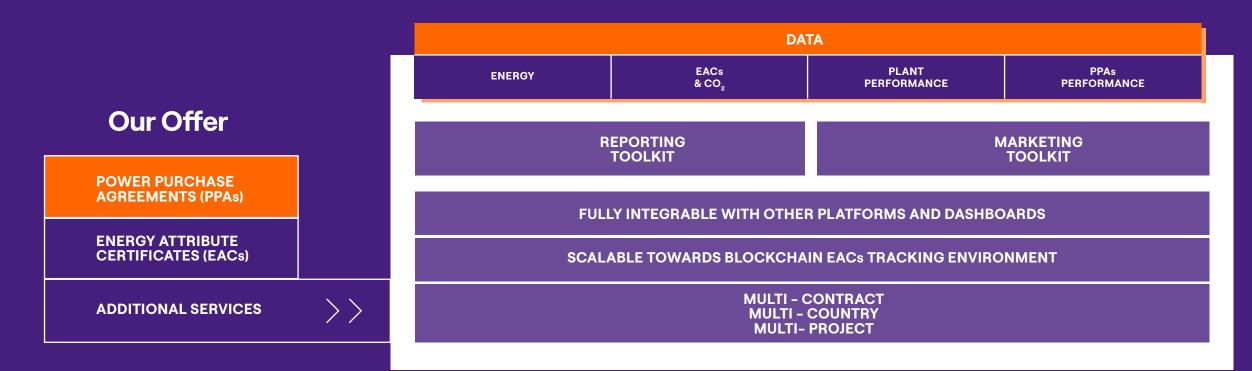


PPA Partner Portal



Connect you to your green energy data

On top of EACs and PPAs, there is a variety of services that can complement your offer in order to make your brand more sustainable, more visible and to keep a correct track of your PPAs contracts.



Why PPA Partner Portal?



Monitor your sustainable business in real time

on a completely dedicated and personalized portal. You will have the opportunity to view the real time data of your contracts and know the amount of CO_2 avoided thanks to your contribution.Furthermore, data on renewable energy certifications will be available.



Manage your activities and create a connected business:

a portal fully integrable with other platforms will be available to you with the opportunity to download data and analyze them in a wider monitoring system, comparing the performance of your entire business with respect to energy needs, your company's sustainability strategy and objectives.

e-API



Share your contribution to sustainability

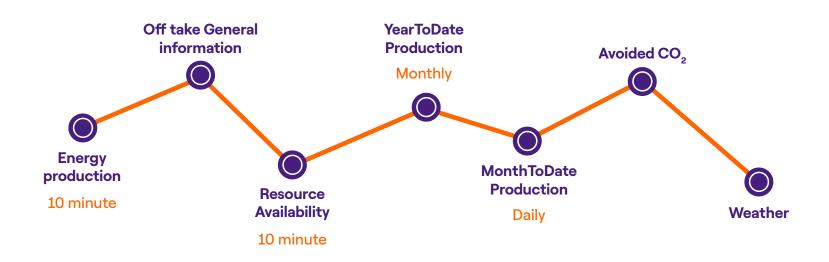
by clearly highlighting your renewable energy use in your communication and marketing campaigns, sending a compelling message about their commitment to decarbonization and environmental protection to clients and stakeholders, driven by a common goal: a green path towards the future of sustainable energy.

PPA SUMMARY

DASHBOARD

Dashboard

The PPA dashboard is the core of the Partner Portal. You will be able to monitor, evaluate and compare your green energy production with respect to your personal needs. Each plant associated with your PPA Contract is right there, ready to be analyzed.



Energy Attributes Certificates (EACs)

Total Certificates

Statistics

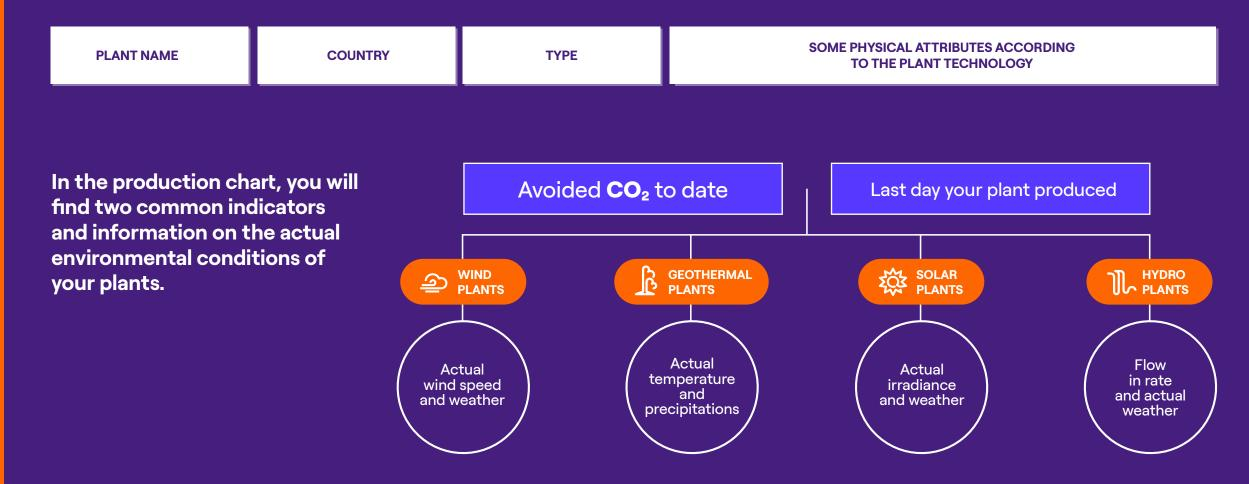
Your imputed EACs ascribed today. Your impueted EACs ascribed this Month.

GRANULARITY

Based on the energy needs of your company, you can compare the trend of energy production at any time and with the frequency you want, selecting different time intervals: day, week, month, year and custom (period of interest of your choice).

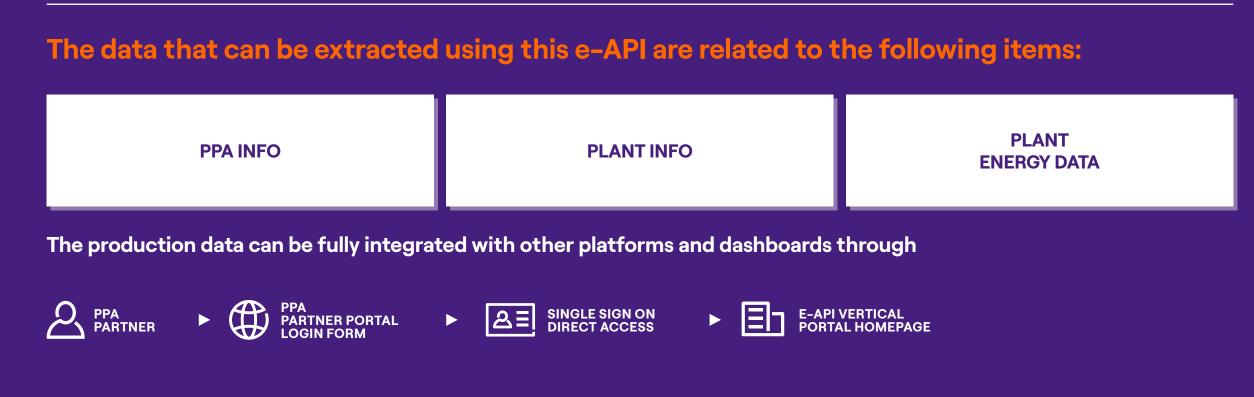
You will have access to the right information at the right time!

The first section gives you some plant information:





The aim of this e-API is to provide plant info and power production data about PPA Contract plants. By using the PPA Partner Portal it is possible to view and analyze plant energy and production data via our proposed dashboard. Further on, you can query such data using this e-API in order to integrate them into your own dashboard and/or ERP system.



PPA Summary

Do you want to share your contribution to sustainability to your stakeholders in marketing campaigns? Do you want to update your employees or your stores on the renewable energy production of your plants? Through the Summary Page you can share your sustainable indicators that show your commitment to decarbonization process.

You can put the page in full screen mode and show it to customers and stakeholders in a meeting room, in the hall and in business campaigns.

TOTAL AMOUNT	TOTAL AMOUNT
OF ENERGY	OF AVOIDED CO ₂
AMOUNT OF ENERGY PRODUCED TODAY	POWER PLANT DATA

Other features already available

- Document Repository
- Stories & News section
- Homepage Highlights
- Notification system
- ...and more



corporate.enelx.com

